

TIS ADS DIMMER

ADS RGBW DIMMER

Product Diagrams V 1.1

Model: ADS-4CH-0-10V



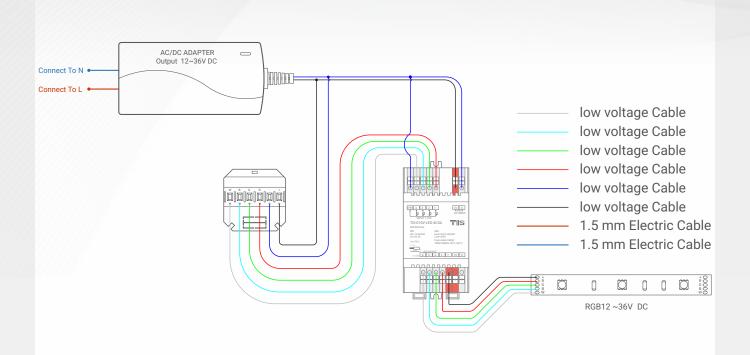


Figure 1: LED Dimmer Connection Diagram

Model: ADS-4CH-0-10V





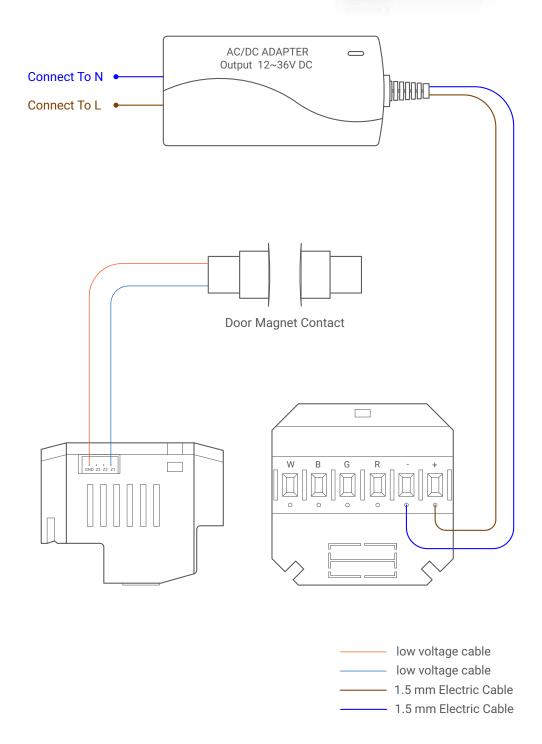


Figure 2: Magnetic Door Contact Connection Diagram



Model: ADS-4CH-0-10V





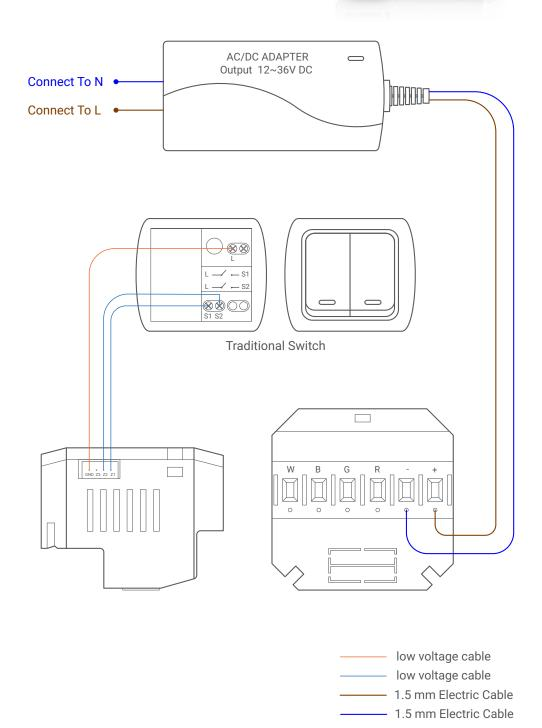


Figure 3: Traditional Switch Connection Diagram



Model: ADS-4CH-0-10V





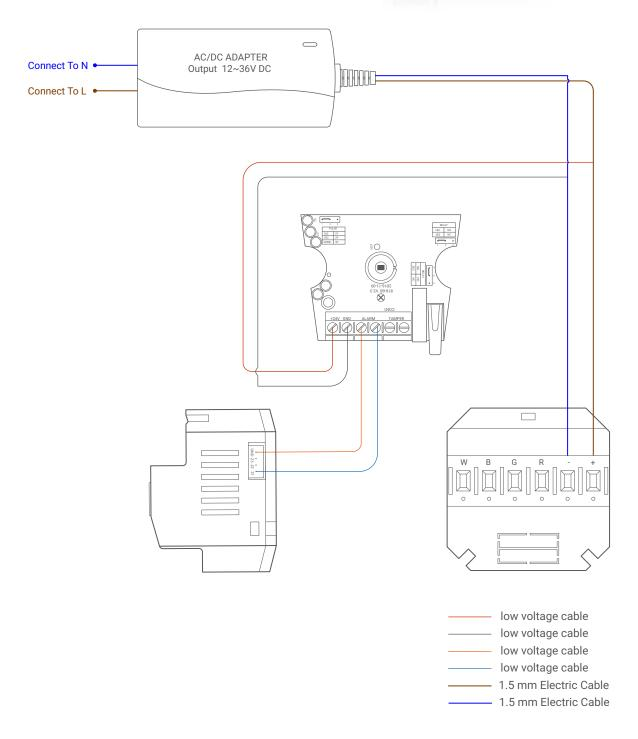


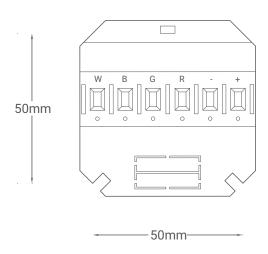
Figure 4: 3rd Party Sensor Connection Diagram



Model: ADS-4CH-0-10V







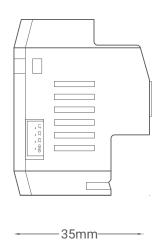
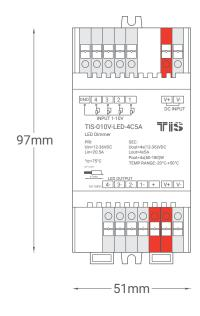


Figure 5: ADS-4CH-0-10V Dimensions



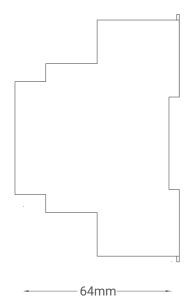


Figure 6: TIS LED Dimmer's Dimensions



TIS Logo is a Registered Trademark of Texas Intelligent System LLC in the United States of America. This company takes TIS Control Ltd. in other countries. All of the Specifications are subject to change without notice.

SUITE# 610. 860 NORTH DOROTHY DR RICHARDSON TX 75081.USA

RM 1502-p9 Easey CommBldg 253-261 Hennessy Rd Wanchai Hong Kong